



Executive Summary

EXECTUIVE SUMMARY: SPECIAL POLL REPORT DOME-KWABENYA CONSTITUENCY



- ☐ The dismissal of Adwoa Sarfo and possible removal as MP is likely to compound the ruling government's problems in parliament as the opposition parliamentary candidate, Elikplim Akurugu is poised to snatch the seat from ruling government according new opinion poll.
- The poll, which sampled opinions of 538 voters in all the 10 electoral areas of the constituency, had confidence level of 95% and a margin of error of ±4.217%, saw Elikplim Akurugu leading the presumptive NPP candidate, Mike Oquaye Jnr 59% to 34%, with another 7% saying they would vote for someone else. The race was virtually tie in February 2022 at 46% apiece.
- ☐ The poll shows the doors may have been shut on Hon. Adwoat Sarfo to return as independent candidate as Elikplim Akurugu leads in a three horse-race, 42%, whilst Adwoat Sarfo obtains 32%. Mike Oquaye Jnr obtained 18% whilst someone, 8%.

EXECTUIVE SUMMARY: SPECIAL POLL REPORT DOME-KWABENYA CONSTITUENCY



- ☐ The poll shows the doors may have been shut on Hon. Adwoa Sarfo to return as independent candidate as Elikplim Akurugu leads in a three horse-race, 42%, whilst Adwoa Sarfo obtains 32%. Mike Oquaye Jnr obtained 18% whilst someone, 8%.
- □ Voters in the constituency back the president in dismissing the MP as minister as 61% support the move whilst 33% oppose it and further 6% did not have opinion.
- ☐ Majority of voters also opposed the government decision to go the IMF for support with 59% to 35%. A further 6% have no opinion.

EXECTUIVE SUMMARY: SPECIAL POLL REPORT DOME-KWABENYA CONSTITUENCY



- ☐ In the race to lead the NPP in 2024, the poll shows a dramatic drop in support for the vice president, Dr Mahamudu Bawumia in the constituency. Dr Bawumia now trails Alan Kyeremanten 64% to 20% in the constituency after leading 50% to 32% in February 2022.
- ☐ In the head-to-head presidential race, John Mahama leads Dr Mahamudu Bawumia 63% to 32%. The race was virtually tie with 46% apiece using the "likely voters" model in February 2022.
- ☐ In the John Mahama and Alan Kyeremanten race, John Mahama now leads Alan Kyeremanten 54% to 42%. Alan Kyeremanten had led John Mahama in the constituency by 50% to 46% in February 2022.
- ☐ The dramatic deteriorating in NPP in the polls since February 2022 is threatening its grip on the Dome-Kwabenya seat, one of its safest seat in the country and its lose could deal a huge blow to government business in parliament.



Methodology **Approach**

Methodology and Approach:

Analysis of the report is based on "Likely Voters" Model. Voters who indicated they will not vote were excluded from the overall analysis for the primaries and general elections head-to-head.

Sample Size: 538

Confidence Interval: 95%

Margin of Error: ±4.217%

Population of voters in the constituency: 144,772



Sampling Frame

 The 2020 Electoral Commissions voters' register was used as a sampling frame for the purpose of allocating sample size to each electoral areas selected.

Sampling Method:

All 10 electoral areas of the constituency were polled

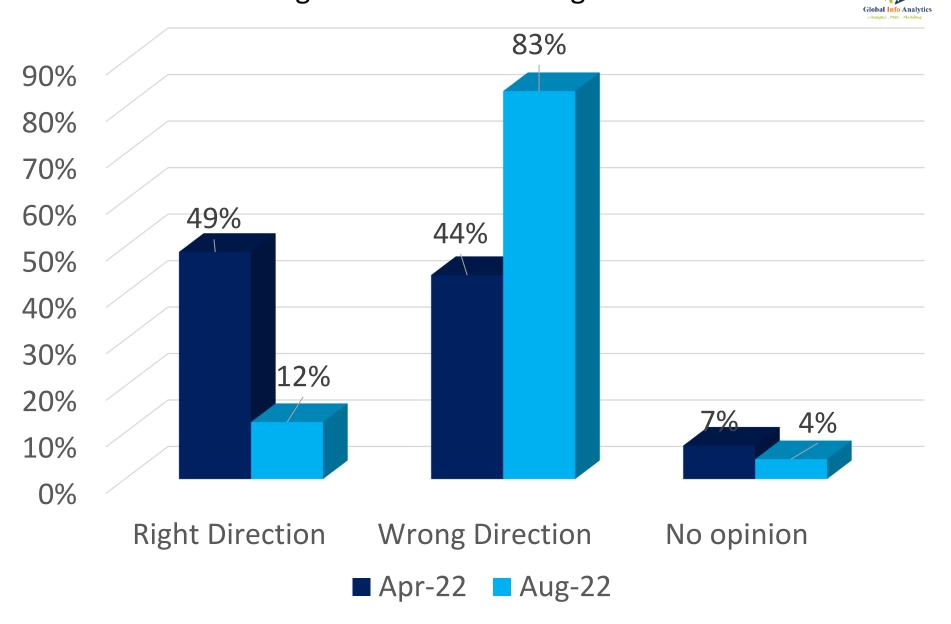
Fieldwork:

Interviews were carried out between 1st -2nd August 2022.



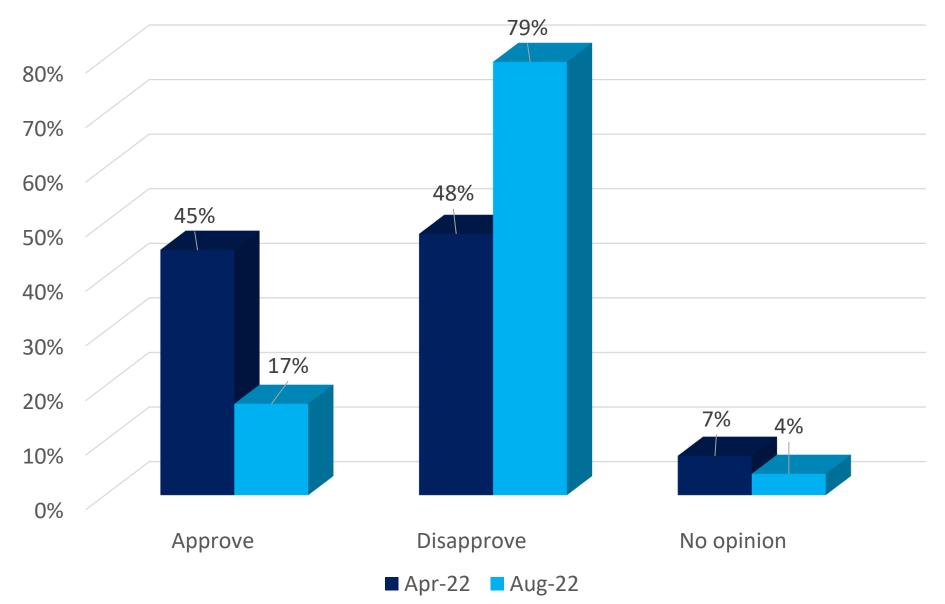
Direction of the country and Job Approval

Would you say things in this country today are generally headed in the right direction or wrong direction?



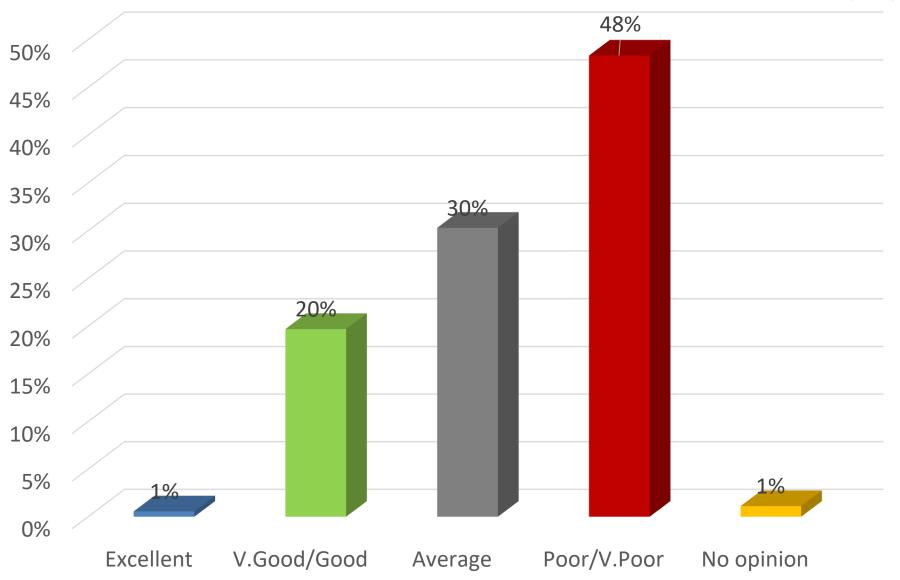
Do you approve or disapprove of the way H.E. Nana Akuffo Addo is doing his job as president?



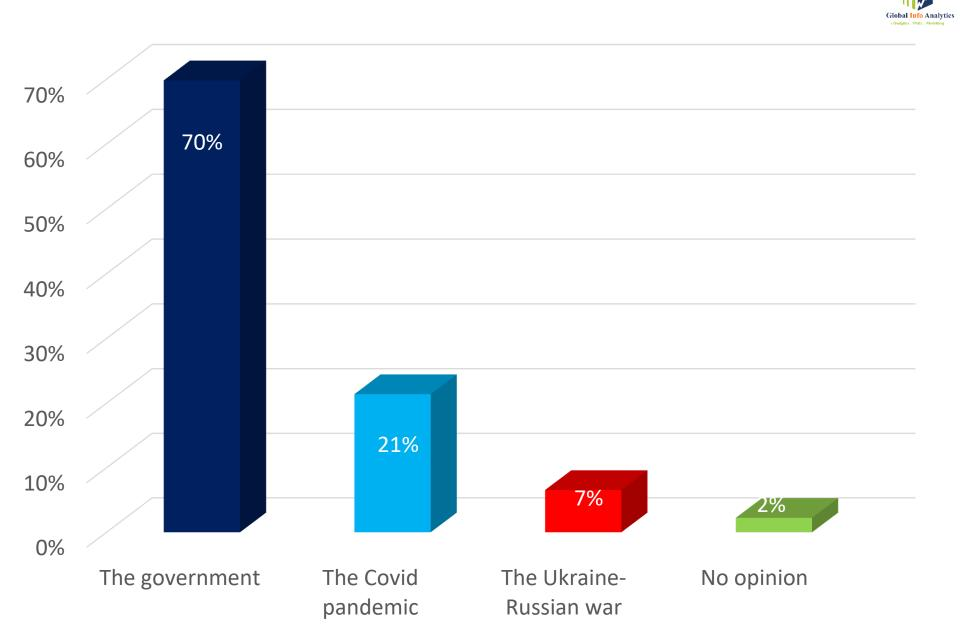


How would you rank the government's performance since 2020 elections?

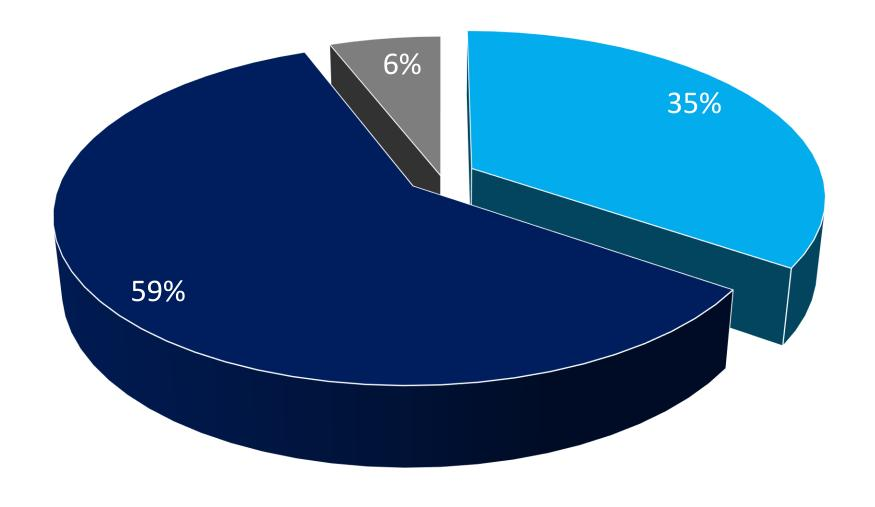




Who do you blame for the current economic crisis?



Do you support the Government's decision to go to the IMF?

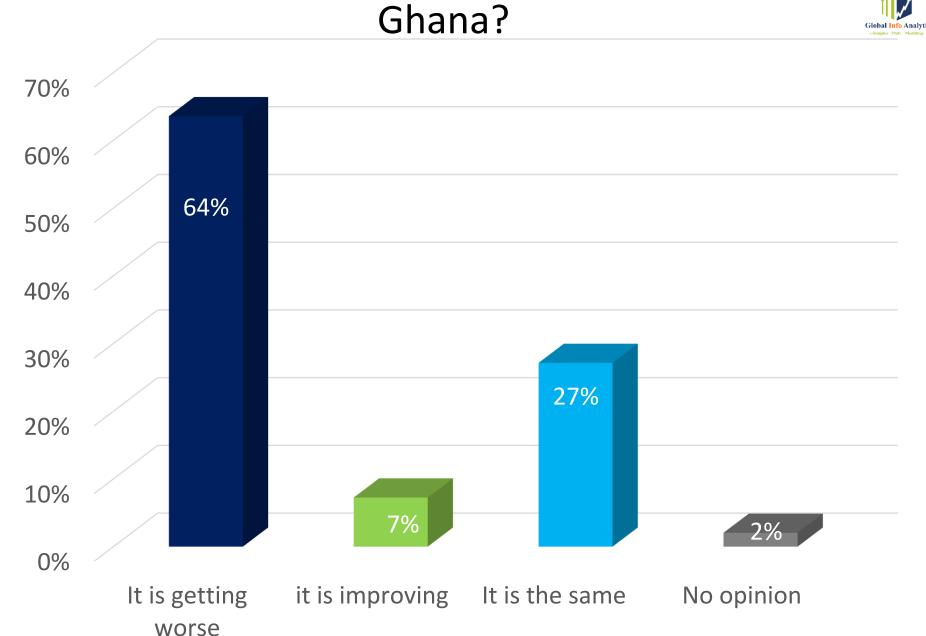


Yes ■ No ■ No opinion



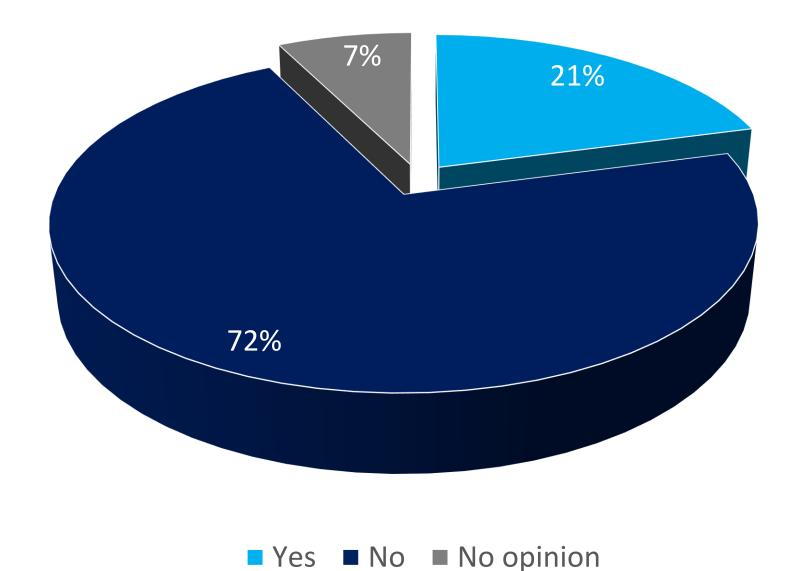
Corruption

What do you think about the state of corruption in



Do you think the Government is doing enough to fight corruption?





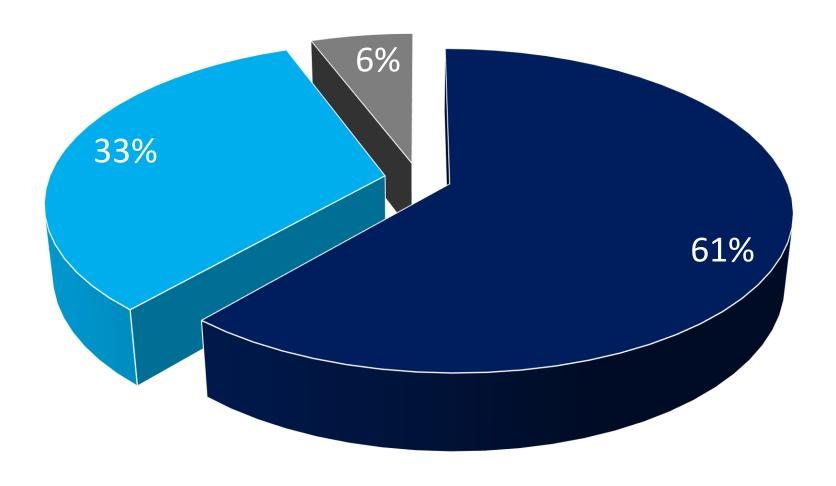


Handling of Hon. Sarah Adwoa Sarfo & By-election



Do you support the removal of Hon Adwoa Sarfo as Minister?

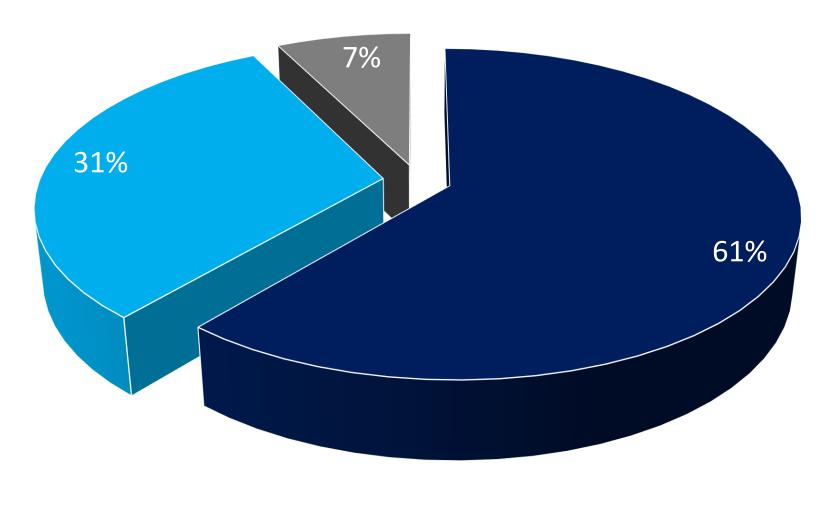






Do you support the removal of Hon Adwoa Sarfo as MP?

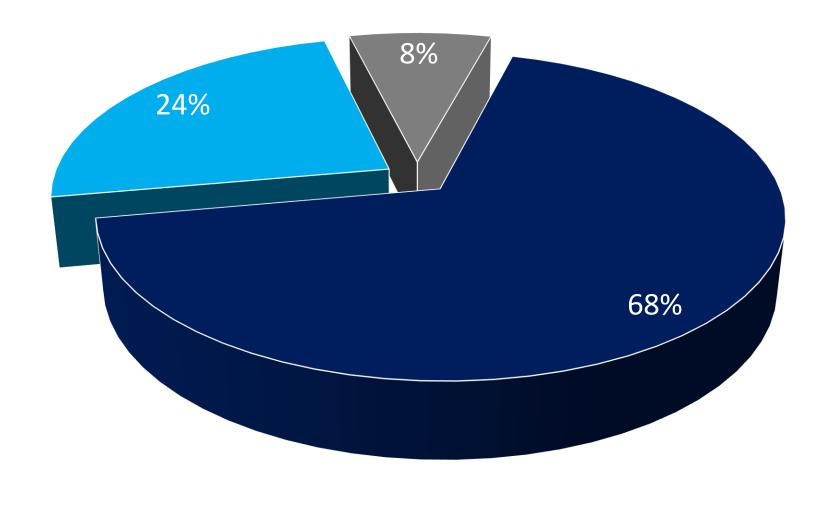




■ Yes ■ No ■ No opinion

Do you believe that Hon Adwoa Sarfo has been treated fairly by the NPP?

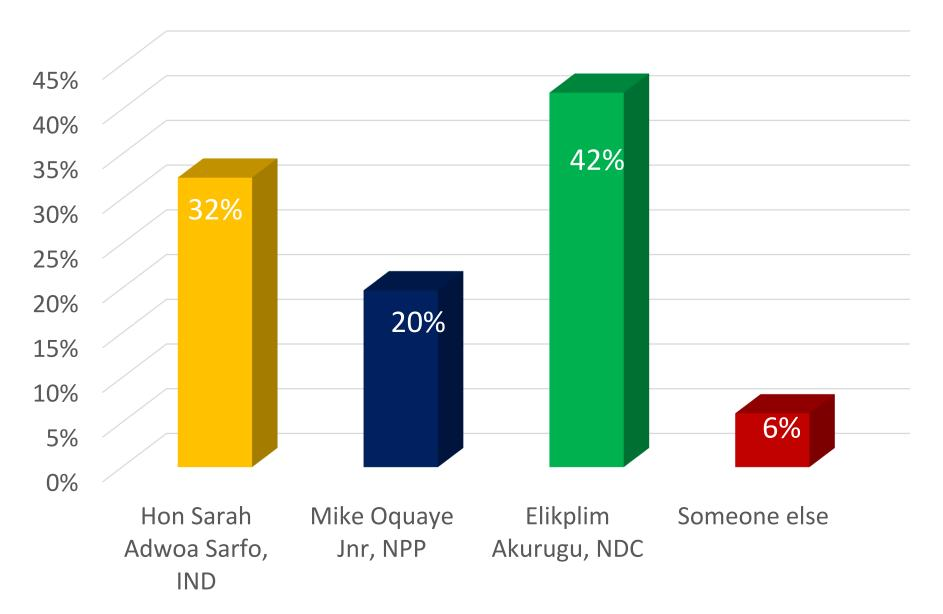




■ Yes
No
No opinion

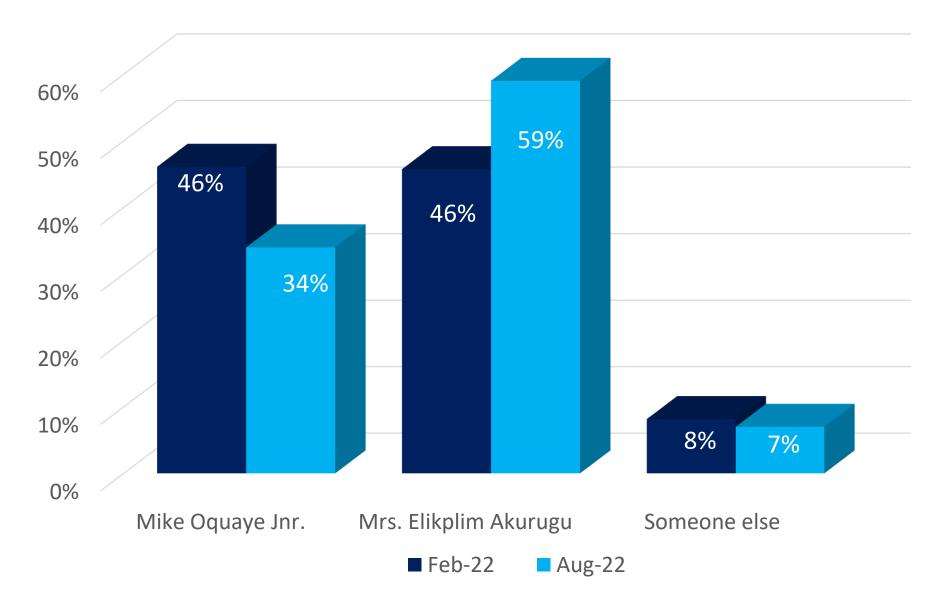
Assuming there a is by-election and Adwoa Sarfo decides to contest as independent candidate, who would you vote for?



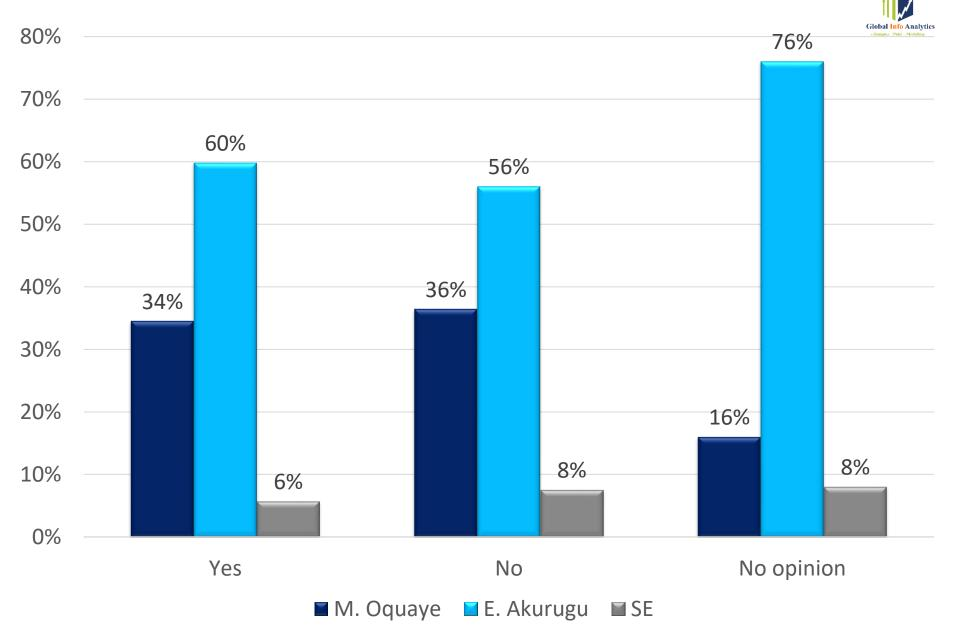


If the by-election is between Mike Oquaye Jnr. And Elikplim Akurugu, who would you vote for?



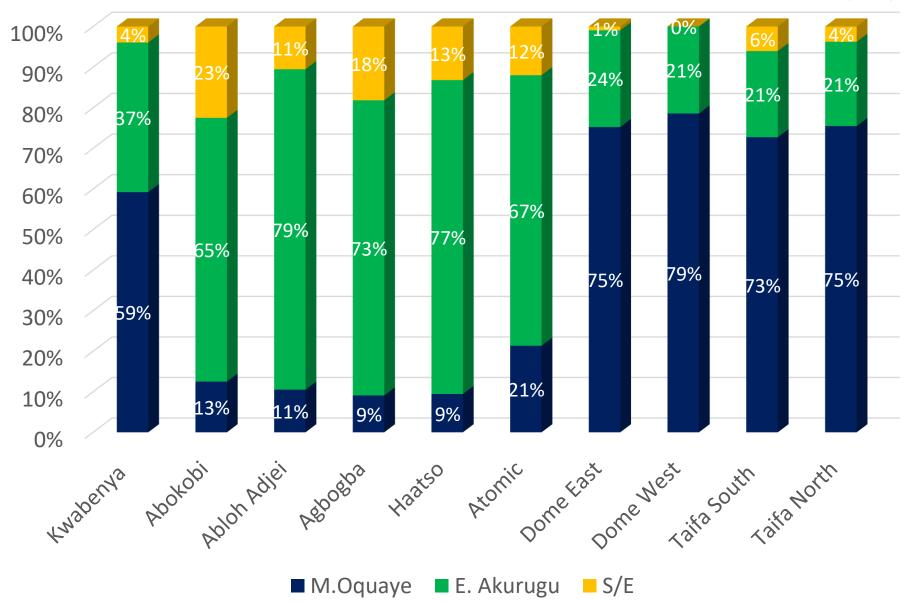


Support for dismissal as minister v By-Election

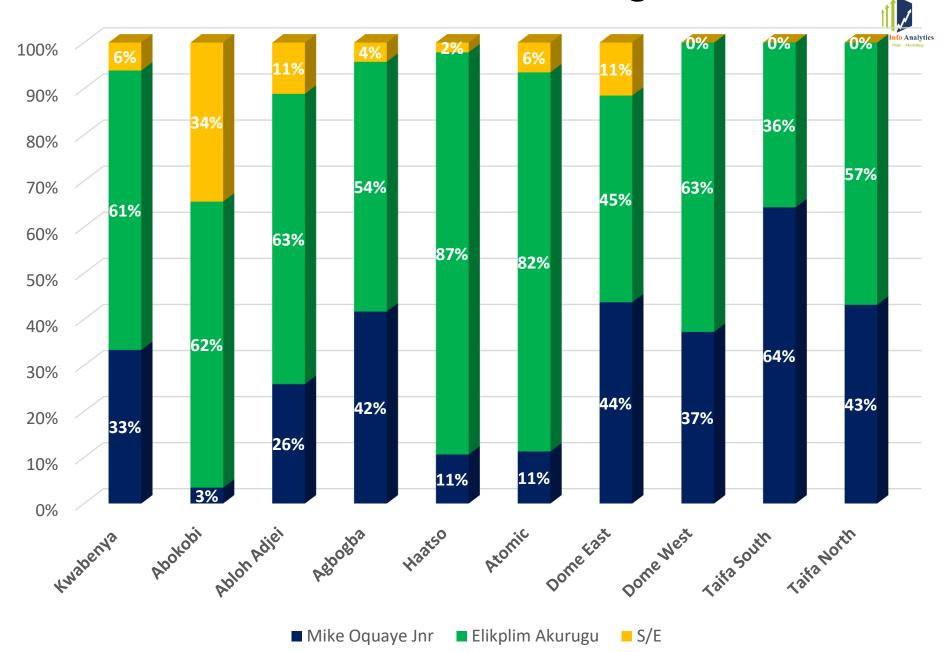


Electoral Areas Results-Feb 2022





Electoral Areas Results- Aug 2022



By-Election - Gender



	M. Oquaye		E. Aku	rugu	SE		
	Feb	Aug	Feb	Aug	Feb	Aug	
Male	47%	38%	42%	57%	11%	4%	
Female	45%	30%	50%	61%	5%	9%	

Two horse race -Party affiliation



	NPP		NDC		Others		FV	
	Feb	Aug	Feb	Aug	Feb	Aug	Feb	Aug
M. Oquaye	91%	64%	6%	4%	30%	0%	48%	22%
E. Akurugu	2%	33%	92%	90%	31%	70%	39%	64%
SE	7%	3%	2%	6%	39%	30%	13%	14%

Breakout of Adwoa Sarfo's votes in the two-horse race

	Mike Oquaye Jnr.	Mrs. Elikplim Akurugu	S/E
A. Sarfo	45%	51%	4%
M. Oquaye	89%	10%	1%
E. Akurugu	4%	95%	1%
S/E	0%	17%	83%

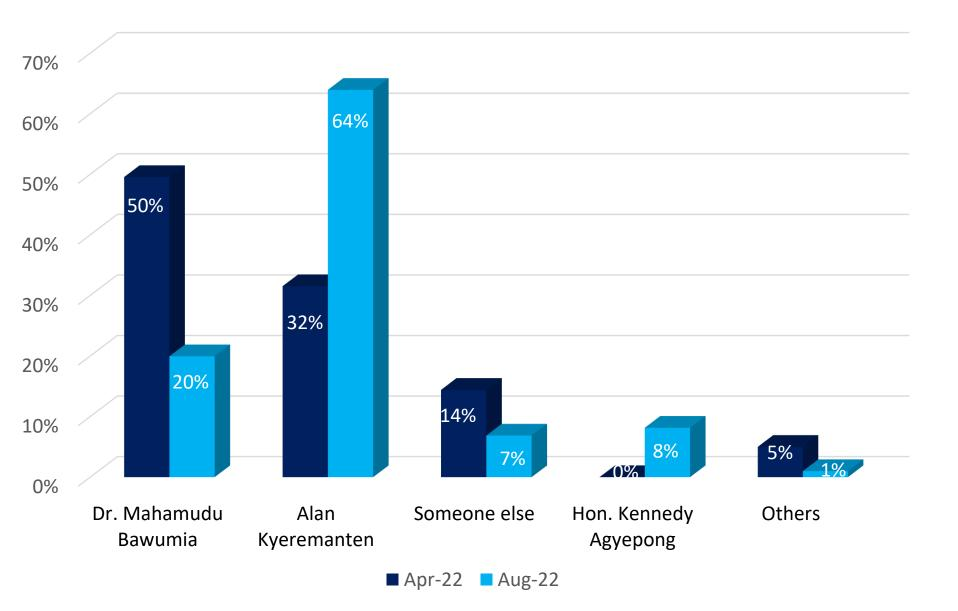


Presidential Primaries



If you were a delegate at the next NPP presidential primaries, which of the following candidates would you vote for?





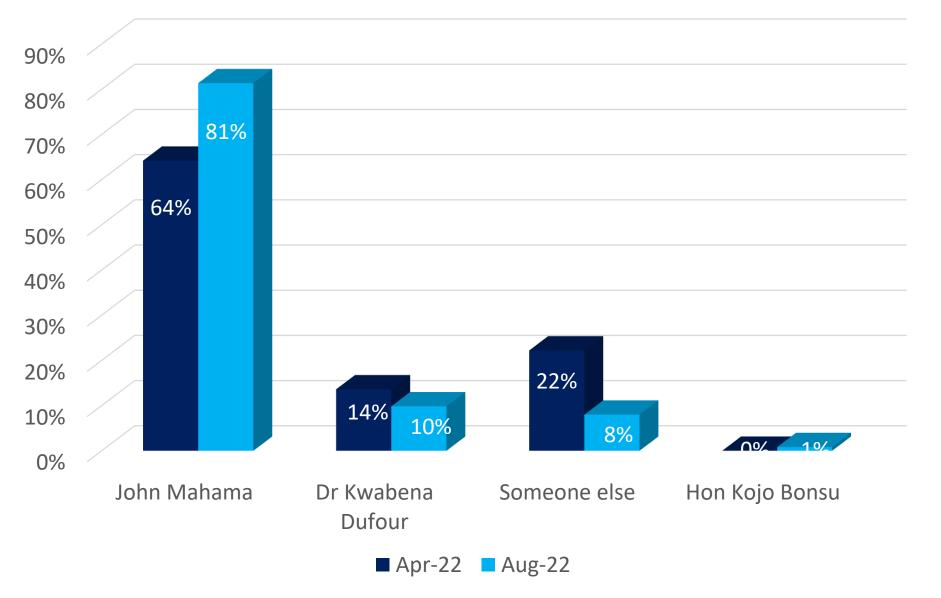
Party Affiliations-NPP Primaries



	Feb-22				Aug-22			
	NPP	NDC	Oth	FV	NPP	NDC	Oth	FV
Dr Bawumia	75%	11%	17%	60%	29%	8%	9%	19%
A. Kyeremanten	23%	53%	34%	18%	59%	73%	64%	63%
Hon. Agyepong	0%	0%	0%	0%	8%	7%	9%	11%
SE	1%	28%	38%	18%	4%	10%	18%	7%
Others	2%	9%	10%	3%	1%	2%	0%	0%

If you were a delegate at the next NDC presidential primaries, which of the following candidates would you vote for?



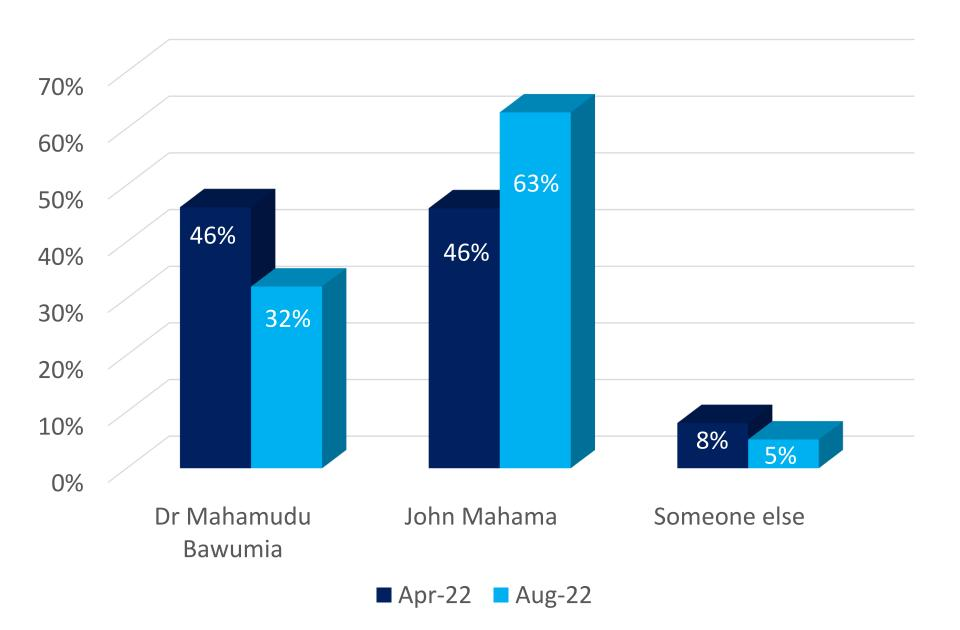




Presidential Election Head-to-Head

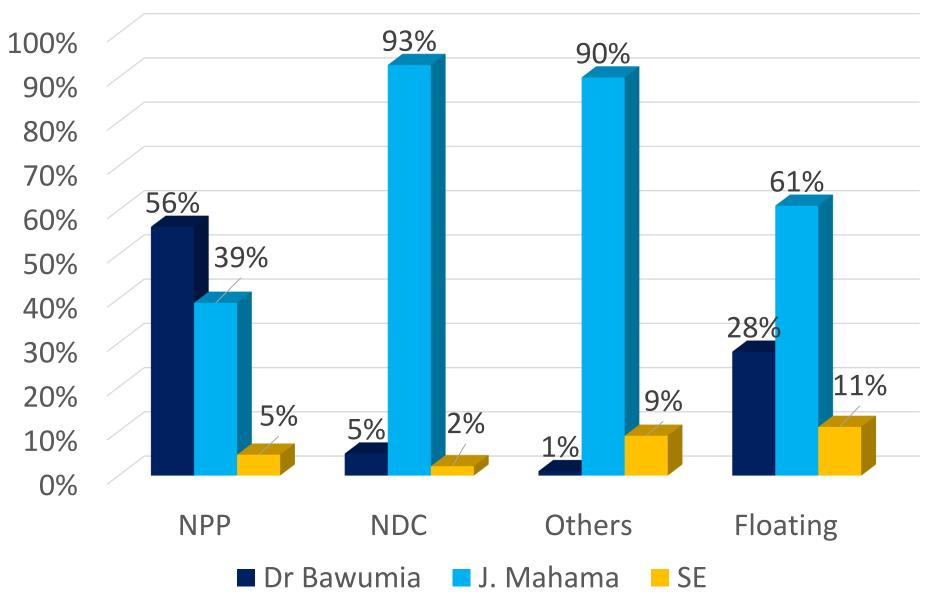


Dr. Mahamudu Bawumia v John Mahama

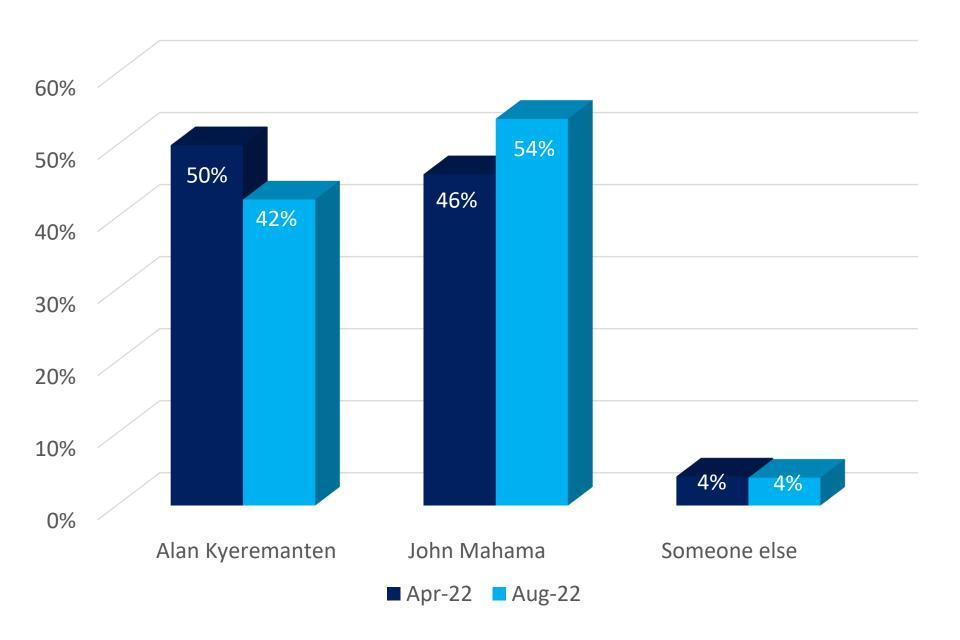


Party Affiliations-Dr Bawumia v J. Mahama

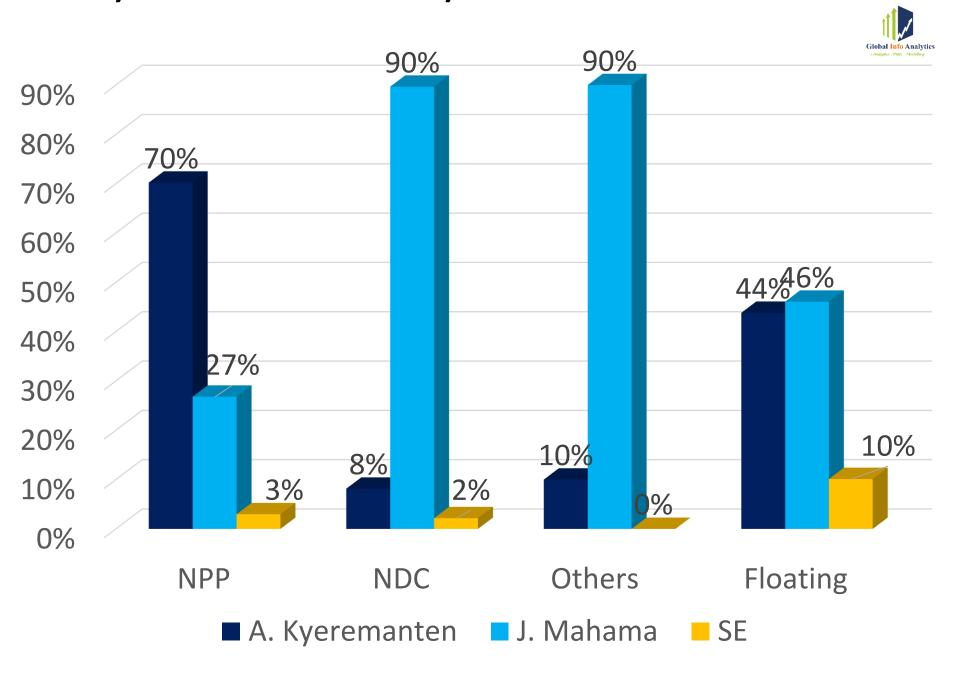




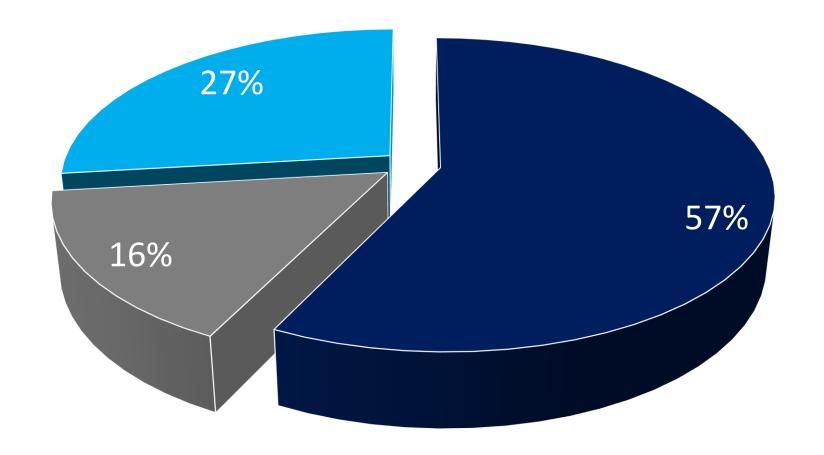
Alan Kyeremanten v John Mahama



Party Affiliations-A. Kyeremanten v J. Mahama



Are you likely to change your mind on who you intend to vote for in the parliamentary and Presidential elections if the economy improves?



■ Very Unlikely/Unlikely ■ Nuetral ■ Likley/Very Likely



Analysis of Break the Eight (8)



How voters who voted for Nana Addo and Mahama in 2020 intend to vote in Dr Bawumia v Mahama race

	H.E. Dr	John	S/E	Not
	Bawumia	Mahama		voting
Nana Addo	55%	38%	2%	6%
J. Mahama	7%	92%	0%	1%
S/E	0%	15%	62%	22%
Didn't vote	17%	50%	5%	28%

How voters who voted for Nana Addo/Mahama in 2020 intend to vote (Kyeremanten v Mahama) race

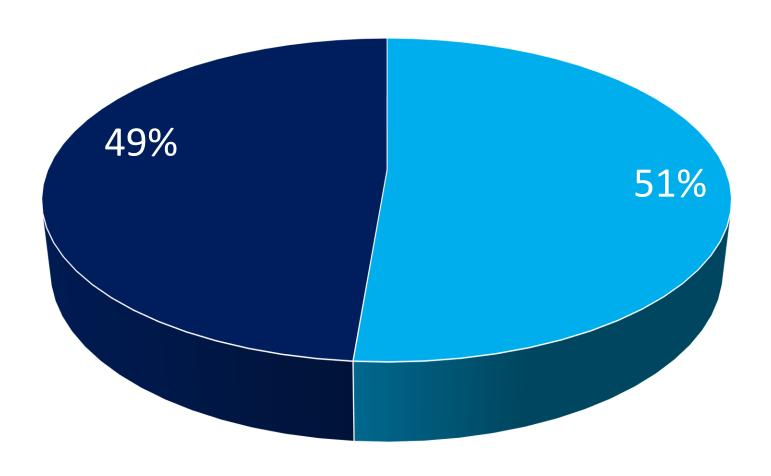
	Hon. Alan Kyeremanten		S/E	Not voting
N. Addo	71%	26%	1%	3%
J. Mahama	12%	88%	0%	0%
S/E	11%	11%	56%	22`%
Didn't vote	21%	46%	4%	29%



Demography

Gender

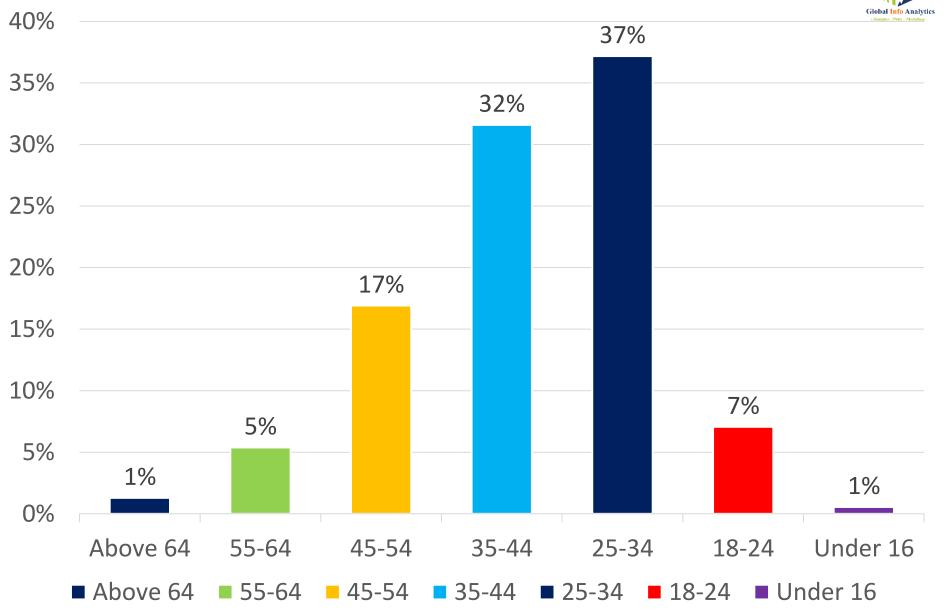




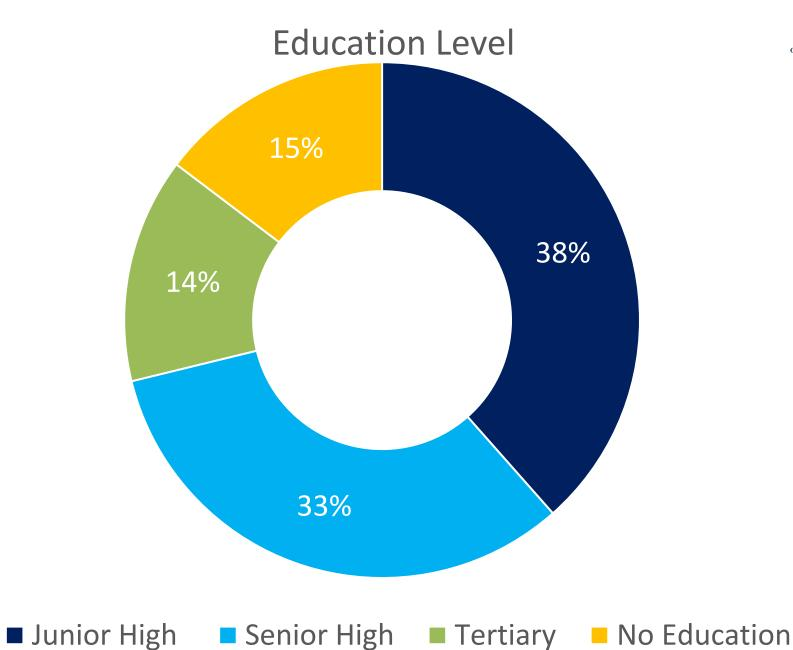
■ Male ■ Female

Chart Title



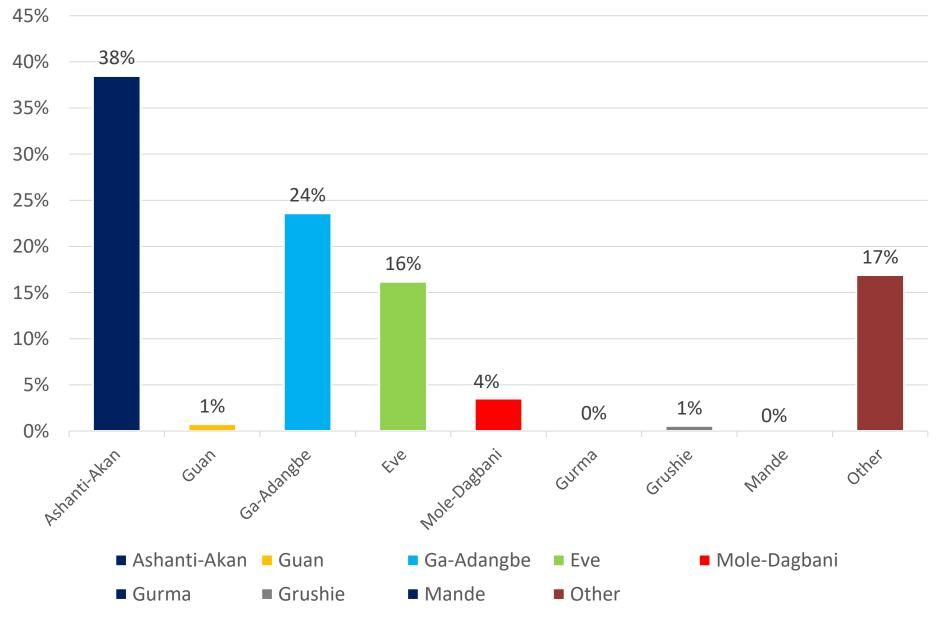






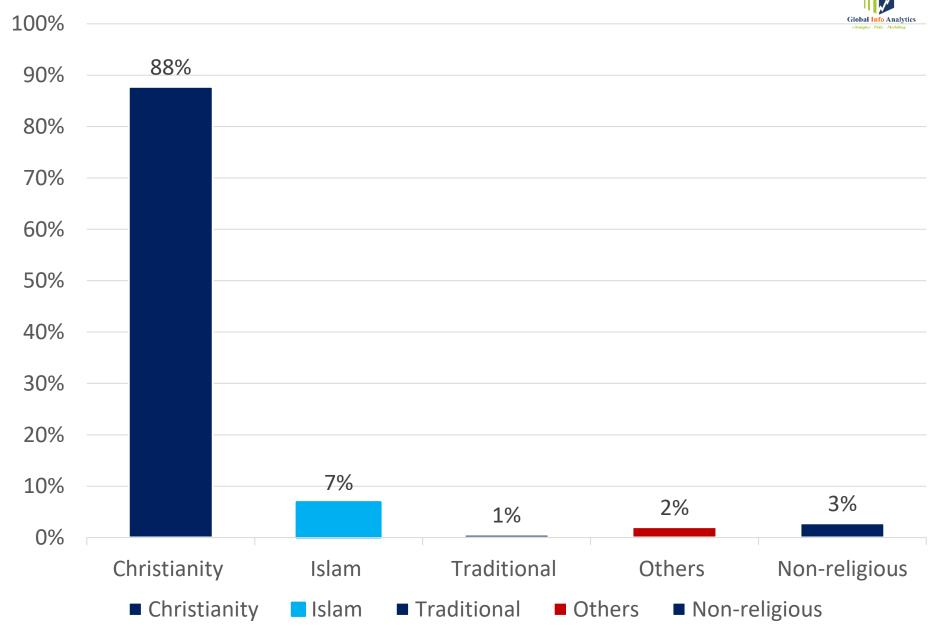
Ethnic Groups





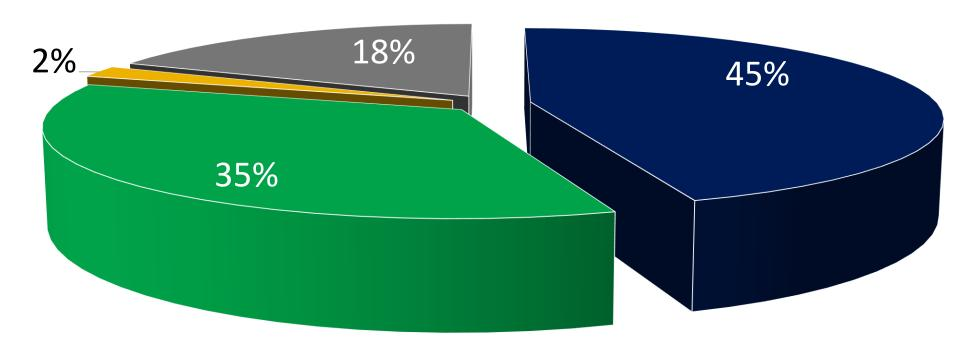
Religion





Party Affiliations









For further information please contact:

Mr. Mussa K. Dankwah, Executive Director, Global InfoAnalytics Ltd

Mob: 0541 222 634/0265 441 450